JIFF: Jointly-aligned Implicit Face Function for High Quality Single View Clothed Human Reconstruction

Yukang Cao¹ Guanying Chen² Kai Han¹ Wenqi Yang¹ Kwan-Yee K. Wong¹

The University of Hong Kong

The Future Network of Intelligence Institute (FNii), CUHK-Shenzhen

Abstract

This paper addresses the problem of single view 3D human reconstruction. Recent implicit function based methods have shown impressive results, but they fail to recover fine face details in their reconstructions. This largely degrades user experience in applications like 3D telepresence. In this paper, we focus on improving the quality of face in the reconstruction and propose a novel Jointly-aligned Implicit Face Function (JIFF) that combines the merits of the implicit function based approach and model based approach. We employ a 3D morphable face model as our shape prior and compute space-aligned 3D features that capture detailed face geometry information. Such spacealigned 3D features are combined with pixel-aligned 2D features to jointly predict an implicit face function for high quality face reconstruction. We further extend our pipeline and introduce a coarse-to-fine architecture to predict high quality texture for our detailed face model. Extensive evaluations have been carried out on public datasets and our proposed JIFF has demonstrates superior performance (both quantitatively and qualitatively) over existing state-of-thearts.

1. Introduction

Under the current social distancing measures of the COVID-19 pandemic, video conferencing has become the major form of daily communication. With the increased popularity of 3D hardware like AR goggles, 3D telepresence [42] will soon likely emerge as the next generation communication standard. High quality 3D human reconstruction is at the core of this technology and is one of the current hottest topics. Traditional reconstruction methods depend on expensive capturing hardware and tedious calibration procedure to produce good looking models [15]. This limits their applications to studio settings with expert users and greatly hinders the growth of AR/VR applications. It is highly desirable to develop easy-to-use tools that allow easy creation of high quality 3D human models by




Figure 1. Reconstruction by PIFu [55] and our JIFF. Model reconstructed by JIFF shows much better geometric details and texture than that by PIFu.

home users using commodity RGB cameras.

With the advance in deep learning techniques, recent 3D human reconstruction methods have achieved impressive results using as few as a single image [29, 55, 74]. These methods can be roughly divided into model based methods [3, 4, 6, 7] and model-free methods [11, 12, 18, 26, 49, 55]. Model based methods typically fit a parametric human model (e.g., SMPL [37]) to an image to produce a naked 3D human model. They have difficulties in recovering high-frequency details such as clothing and hair. Modelfree methods, on the other hand, solve this problem by predicting the occupancy of a discretized volume space. One very representative model-free method is PIFu [55], which exploits a Multi Layer Perceptron (MLP) to model an implicit function for predicting the occupancy value of a query point based on pixel-aligned features extracted from an image. PIFu and its variants [34, 56] have achieved state-ofthe-art results in free-form full body human reconstruction. However, their reconstructions are often lack of fine face details (see Fig. 1). Considering the ultra-high-definition rendering standards (i.e. 4K UHD and 8K UHD) that are common nowadays, their face reconstruction quality is obviously far from satisfactory and largely degrades user experience in AR/VR applications like 3D telepresence.

To achieve high quality human reconstruction with fine face details, we propose a novel Jointly-aligned Implicit Face Function (aka JIFF) that combines the merits of the implicit function based approach and model based approach. Specifically, we employ the 3D morphable face model (3DMM) [8] as our shape prior and compute space-aligned 3D features to capture detailed face geometry and texture information. There are also recent methods [25, 72] using 3D priors to enhance the implicit function representation by introducing geometric constraints to regularize the reconstruction. For example, [25] and [72] utilize coarse 3D volume features and SMPL body model, respectively, to improve human body reconstruction. To the best of our knowledge, JIFF is the first method focusing on recovering high quality face details in both shape and texture.

JIFF exploits space-aligned 3D features extracted from 3DMM as well as pixel-aligned 2D features extracted from image to jointly predict an implicit face function for high quality face reconstruction. In summary, our method first fits the 3DMM to the face in an image and employs two separate encoders to compute 3D shape and texture features, respectively, from the resulting 3D model. Given a 3D query point, we obtain its space-aligned 3D features with trilinear interpolation. Such space-aligned 3D features are combined with pixel-aligned 2D features for predicting the occupancy value of the query point using a MLP. We further extend our pipeline and introduce a coarse-to-fine architecture to predict high quality texture for our detailed face model.

By taking advantages of both the implicit function based approach and model based approach, our method can successfully recover fine face details in both shape and texture (see Fig. 1). Our key contributions are as follows:

- We propose JIFF, a novel implicit face function for high quality single view 3D face reconstruction, which integrates 3D face prior into the implicit function representation for high quality face shape reconstruction.
- We exploit per-vertex color information provided by the 3DMM and introduce a coarse-to-fine architecture for high quality face texture prediction.
- We demonstrate how JIFF can naturally be extended to produce full body human reconstruction by simply appending a "PIFu" head (implemented as a MLP) to its convolutional image encoder.
- We carry out extensive experiments on public benchmarks and demonstrate that JIFF outperforms current state-of-the-arts by a large margin.

2. Related work

Single view human reconstruction Reconstructing 3D human body from a single image is an important and challenging problem which has attracted a considerable amount of attention. Methods have been developed to fit parametric human models such as SCAPE [23], SMPL [9], SMPL-X [46] and STAR [43] to a single image. Human Mesh Recovery (HMR) [33] proposes to regress SMPL parametric human materials.

ters from a single image. Labels like body part segmentation [41], silhouette [47], and IUV map [64] have been employed to provide intermediate supervisions for training SMPL prediction models. Although free-form deformation [1, 2, 32, 63] may be applied to the models to partially account for complex shape topology (*e.g.*, clothing and hair), these methods generally have difficulties in reconstructing high quality clothed human models.

Model-free methods have been proposed to reconstruct 3D human with arbitrary topology. Voxel-based methods reconstruct 3D human body using a volumetric representation with different intermediate supervisions (e.g., multiview images [22], 2D pose [59, 60, 73], and 3D pose [28]). However, volumetric representation is memory intensive and is hard to scale to high resolution. Recently, memory efficient implicit function representations [11, 39, 49, 55, 56, 61] have achieved outstanding performance in 3D reconstruction. DeepSDF [44] predicts a signed distance field for surface reconstruction. IF-Net [12] learns multi-scale features for 3D mesh refinement or completion, and is later extended for texture completion [13]. SiCloPe [39] reconstructs a visual hull by predicting 3D pose and 2D silhouettes. PIFu [55] introduces a pixel-aligned implicit function for human reconstruction from a single image. Variants have been proposed for high-resolution reconstruction [56] and real-time rendering [34]. PeeledHuman [30] proposes to encode the human body as a set of peeled depth and RGB maps to handle the self-occlusion problem. Although these methods successfully reconstruct 3D human body geometry and texture from a single image, they fail to deal with issues like self-occlusion and detailed face reconstruction.

3D prior for implicit function representation Efforts have been made to utilize 3D human body prior for implicit model reconstruction. GeoPIFu [25] proposes to use geometry-aligned feature from the predicted 3D feature volume to improve reconstruction quality. PaMIR [72] utilizes SMPL as a 3D prior for implicit function learning. ARCH and ARCH++ [26, 27] extract 3D spatially-aligned features from a canonical SMPL mesh to reconstruct animatable human models. SHARP [31] proposes the peeled SMPL priors for learning. DeepMultiCap [71] uses SMPL to tackle the multi-person reconstruction problem. Although improved results have been reported, the above mentioned methods still cannot recover fine face details in their reconstructions. High quality face reconstruction remains an open problem.

Human face/head reconstruction Parametric model based methods often adopt 3D Morphable Model (3DMM) [8, 19, 20, 24, 36, 57, 76] for face reconstruction and head models (*e.g.*, FLAME [35], DECA [21], LYHM [16, 17], and UHM [50, 51]) for full-head reconstruction. The models adopted by these methods, however, often limit their expressiveness in handling arbitrary shapes. i3DMM [65] combines 3DMM and implicit function to



Input Face PIFu PIFu merged with 3DMM

Figure 2. PIFu cannot recover fine face details in its reconstructions. 3DMM with detailed geometry can be fitted to the image, but it is a non-trivial task to merge the 3DMM mesh with the mesh extracted from PIFu.

predict full-head meshes with fine details. H3D-Net [53] optimizes the implicit function representation based on a 3D head model learned from thousands of raw scans. Different from these methods, we aim at high quality single view full body human reconstruction with fine face details.

3. Preliminary

In the following subsections, we are going to give a brief review on PIFu [55] and 3DMM [8, 19] which lay the foundation for JIFF.

3.1. Pixel-aligned implicit function

Recently, implicit functions [58] have been widely adopted for 3D reconstruction [38]. Denoting $X \in \mathbb{R}^3$ as a 3D point, a deep implicit function, modeled by a MLP, defines a surface as the level set of the function, *e.g.*, f(X) = 0.5. The pixel-aligned implicit function f_v introduced in [55] is written as

$$f_v(\mathcal{B}(\psi(I), \pi(X)), z(X)) \mapsto [0, 1] \in \mathbb{R},$$
 (1)

where z(X) is the depth of X and $\mathcal{B}(\psi(I), \pi(X))$ is the pixel-aligned feature, with $\psi(I)$ denotes the feature map extracted from the image I by a convolutional encoder [40], $\pi(X)$ the 2D projection of X on I, and $\mathcal{B}(\cdot)$ a bilinear interpolation operation. Despite its simplicity, PIFu has achieved impressive results in full body human reconstruction. However, PIFu is incapable of recovering fine face details in its reconstructions (see Fig. 2).

3.2. 3DMM as 3D face prior

A natural idea to improve PIFu is to enforce some sort of 3D shape prior in learning the implicit function representation. Efforts have been made to enhance the pixel-aligned implicit function with 3D features like coarse 3D volume features [25] and voxelized SMPL mesh features [26, 27, 72]. While improved overall reconstruction

results have been reported, these method still cannot recover fine face details in their reconstructions. This is not unexpected as the shape priors adopted by these methods do not actually focus on the face.

An ideal 3D face prior should provide both geometry and texture information, and can be robustly estimated from an image. Parametric face/head models like 3DMM [8] and DECA [21] are potential good candidates as they provide both 3D mesh and texture information to resolve depth ambiguity and improve texture prediction. They can be delineated with a small number of parameters, which can be estimated effectively using existing methods (*e.g.* [19]). In this work, we choose the widely used 3DMM as our 3D face prior for its simplicity and efficacy. Note that other parametric face models can also be adopted as JIFF does not depend on a specific parametric model.

3DMM models a face as a linear combination of the Principle Component Analysis (PCA) basis vectors. The shape **S** and texture **T** of 3DMM are expressed as

$$\mathbf{S} = \bar{\mathbf{S}} + \mathbf{B}_{id}\alpha + \mathbf{B}_{exp}\beta,$$

$$\mathbf{T} = \bar{\mathbf{T}} + \mathbf{B}_{tex}\delta,$$
(2)

where $\bar{\mathbf{S}}$ and $\bar{\mathbf{T}}$ denote the mean shape and texture respectively, \mathbf{B}_{id} , \mathbf{B}_{exp} , and \mathbf{B}_{tex} are the PCA bases for face identity, expression, and texture respectively, and α , β , and δ are the identity, expression, and texture coefficients respectively. In our implementation, we employ $\bar{\mathbf{S}}$, $\bar{\mathbf{T}}$, \mathbf{B}_{id} , and \mathbf{B}_{tex} extracted from BFM [48], and \mathbf{B}_{exp} built from Face-Warehouse [10].

4. Jointly-aligned implicit face function

In this section, we introduce our novel Jointly-aligned Implicit Face Function (JIFF). JIFF is designed with the goal of incorporating 3D face prior in learning implicit function for high quality single view clothed human reconstruction. As already mentioned in the previous section, we choose 3DMM as our 3D face prior for its simplicity and efficacy. Given an input image, we can obtain the 3DMM parameters using [19]. However, merging the resulting 3DMM mesh with the mesh extracted from PIFu is a non-trivial problem, as they do not share the same geometry and topology (see Fig. 2). Instead of trying to merge the two meshes naïvely in the 3D space, we propose to fuse the information in the feature space, and use both space-aligned 3D features extracted from 3DMM and pixel-aligned 2D features extracted from image to jointly estimate an implicit face function (and hence the name Jointly-aligned Implicit Face Function).

Given a 3DMM mesh S fitted to the input image, we employ an encoder to generate a feature volume $\varphi(S)$ from the mesh (see Sec. 4.2 for details). JIFF can be formulated

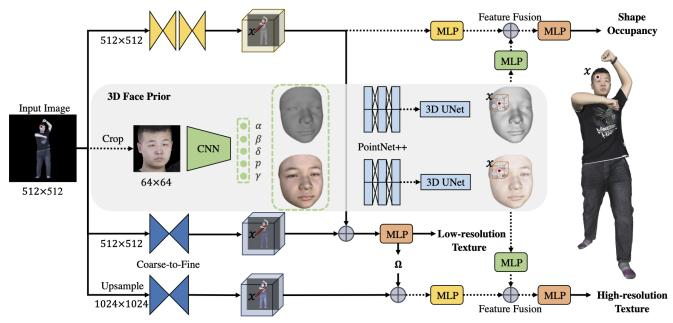


Figure 3. Overview of the network architecture for our proposed Jointly-aligned Implicit Face Function (JIFF). JIFF takes a single image as input to reconstruct the high quality 3D human model with fine face details. It seamlessly incorporates 3D face prior into the implicit function representation for both shape and texture reconstruction. By appending two MLP heads, one after the pixel-aligned feature (in parallel with the MLP in yellow) in the top branch and the other after the multi-scale pixel-aligned feature (in parallel with the MLP in yellow) in the bottom branch, JIFF can be naturally extended to produce full body reconstruction. The dashed paths are unique for the face region. The rest are shared for the full body reconstruction.

as

$$f^g(\tau(\varphi(\mathbf{S}), X), \mathcal{B}(\psi(I), \pi(X)), z(X)) \mapsto [0, 1] \in \mathbb{R},$$
(3)

where $\tau(\varphi(\mathbf{S}), X)$ is the space-aligned 3D feature for the query point X obtained by trilinear interpolation τ . By employing both pixel-aligned 2D features and space-aligned 3D features, JIFF enjoys the benefits of both the implicit function based approach and model based approach and is capable of recovering fine face details in its reconstructions.

In the following subsections, we are going to give the details for each of the components in our JIFF learning framework. We are also going to describe how JIFF can naturally be extended for full body reconstruction by simply appending a "PIFu" head (implemented as a MLP) to its convolutional image encoder.

4.1. 3DMM prediction and alignment

Given an input image, we first detect the face region [68] and adopt the state-of-the-art 3DMM regression method [19] to predict the 3DMM parameters $(\alpha, \beta, \delta, \gamma, p) \in \mathbb{R}^{257}$, where $\alpha \in \mathbb{R}^{80}$, $\beta \in \mathbb{R}^{64}$, $\delta \in \mathbb{R}^{80}$, $\gamma \in \mathbb{R}^{27}$, and $p \in \mathbb{R}^{6}$ represent face identity, expression, texture, illumination, and pose respectively. We can then obtain the 3DMM mesh and texture using Eq. (2), and apply the pose parameters to transform the mesh into the camera coordinate system. Next, we scale the 3DMM mesh to

match the original size of the face in the input image¹, and further align the mesh with the back-projected face land-marks. At training time, we carry out the Iterative Closest Point (ICP) [5] algorithm to align the 3DMM mesh with the ground-truth mesh instead. This step is important in computing reliable space-aligned 3D features for training and testing. Details for the alignment processes (both for training and testing) can be found in the supplementary material.

4.2. Point-based 3D face feature encoding

To extract expressive features from the 3DMM mesh, we need to have a proper feature encoder. Inspired by [49], which predicts occupancy from point clouds, we adopt PointNet++ [52] to extract hierarchical 3D point features for each vertex in the 3DMM mesh. These 3D point features are then projected into a 3D feature volume using average pooling. This feature volume is further processed by 3D U-Net [14] to aggregate local and global information. In our implementation, the spatial dimension of our 3D feature volume is set to $64 \times 64 \times 64$, and the features extracted by 3D U-Net have a dimension of 128. Instead of using a single feature encoder consisting of PointNet++ and 3D U-Net, we propose to employ two separate encoders in our framework: one focusing on shape prediction by taking the plain 3DMM mesh as input, and the other focusing on texture prediction

¹Scaled and cropped face images are used in the 3DMM regression.

by taking the textured 3DMM mesh as input (see Fig. 3). The 3D features extracted by the geometry and texture encoders are denoted as $\varphi_g(\mathbf{S})$ and $\varphi_t(\mathbf{S})$ respectively. Without any color information, $\varphi_g(\mathbf{S})$ is forced to learn features that depend only on geometry, whereas the additional color information helps learn better texture in $\varphi_t(\mathbf{S})$.

4.3. Occupancy prediction

Referring to Eq. (3), JIFF takes both space-aligned 3D geometry features $\tau(\varphi_g(\mathbf{S}), X)$ and pixel-aligned 2D features $\mathcal{B}(\psi_g(I), \pi(X))$ to predict the occupancy value of a query point X. Following [55], we adopt stack-hourglass encoder [40] for image feature extraction. The image encoder ψ_g takes image $I \in \mathbb{R}^{512 \times 512 \times 3}$ as input, with background masked out by the segmentation mask and produces a feature map $\psi_g(I) \in \mathbb{R}^{128 \times 128 \times 256}$. The pixel-aligned 2D feature for X is then obtained via bilinear interpolation on $\psi_g(I)$. Similarly, the space-aligned 3D geometry feature for X is obtained via trilinear interpolation on $\varphi_g(\mathbf{S})$.

Inspired by Geo-PIFu [25], instead of directly concatenating the pixel-aligned 2D feature and space-aligned 3D geometry feature, we first apply two separate MLPs to transform these features independently. The transformed features are then concatenated and fed into an MLP for occupancy prediction (see Fig. 3). We train our shape prediction network by minimizing the mean squared error between the predicted and ground-truth occupancy values of the query points. The ground-truth occupancy value is 1 if X is inside the surface, and 0 otherwise.

4.4. Face texture prediction

Apart from recovering geometric details for face reconstruction, JIFF is also capable of improving face texture prediction. Similar to shape prediction, the deep implicit function for face texture prediction can be formulated as

$$f^t(\tau(\varphi_t(\mathbf{S}), X), \mathcal{B}(\psi_t(I), \pi(X)), z(X)) \in \mathbb{R}^3,$$
 (4)

where $\tau(\varphi_t(\mathbf{S}), X)$ is the space-aligned 3D texture feature and $\mathcal{B}(\psi_t(I), \pi(X))$ is the pixel-aligned 2D feature. The space-aligned 3D texture feature extracted by the texture feature encoder $\varphi_t(\mathbf{S})$ embeds space-aware texture information from the textured 3DMM, which is particularly helpful for face texture prediction. Note that none of the existing methods (e.g. PAMIR [72]) that employ parametric models to improve human reconstruction consider such space-aware texture information due to the absence of texture information in their parametric models.

Coarse-to-fine texture prediction Thanks to the spacealigned 3D features extracted from the textured 3DMM mesh, JIFF can produce better face texture than PIFu. To further improve the quality of the predicted texture, we, inspired by H3D-Net [53], introduce a coarse-to-fine architecture for texture prediction that exploits pixel-aligned features extracted from a higher resolution image (see Fig. 3). Our proposed architecture is composed of a coarse branch and a fine branch. The coarse branch is identical to Tex-PIFu [55] which takes the concatenation of the pixel-aligned feature from the shape prediction network and pixel-aligned feature from the texture prediction network as input to a MLP to predict coarse texture. The fine branch takes an upsampled image of size $1024 \times 1024 \times 3$ as input to the image encoder to produce a feature map of size $512 \times 512 \times 256$ (4 times the width and height of the feature map in the coarse branch). Pixel-aligned feature computed from this fine feature map is concatenated with the output from the penultimate layer (denoted as Ω in Fig. 3) of the MLP in the coarse branch to form a multi-scale pixel-aligned feature. Similar to the shape prediction network, this multi-scale pixel-aligned feature and the space-aligned texture feature are transformed independently by two separate MLPs before they are being concatenated and fed to the final MLP for fine texture prediction.

We first train the coarse branch, and then train the fine branch with the parameters of coarse branch being frozen. L1 loss is used to train both the coarse and fine branches. At training time, we randomly perturb X with an offset $\epsilon \in \mathcal{N}(0,d)$ along its unit surface normal N, i.e. $X' = X + \epsilon \cdot N$, for point sampling [55]. This strategy allows the color of a surface point to be defined in a 3D space around its exact location which can stabilize the training process.

4.5. Full body reconstruction

Up till now, our discussion has been focused on face reconstruction. JIFF can actually be naturally extended for full body reconstruction by simply appending a "PIFu" head (implemented as a MLP) to its convolutional image encoder in the shape prediction network. Given a query point X, we apply JIFF to predict its occupancy value if it is projected to the face region in the input image, otherwise we predict its occupancy value using the "PIFu" head. Adopting other PIFu variants for improved reconstruction is also trivial. Similarly, to predict the texture for a non-face query point, we append a "non-face texture" head (also implemented as a MLP) to the texture prediction network which takes the *multi-scale pixel-aligned feature* as input to predict the texture color. Though without the space-aligned 3D features, our coarse-to-fine design can also notably improve the texture prediction for non-face regions.

5. Experiments

In this section, we evaluate our proposed JIFF on public datasets and compare it with other state-of-the-art methods. **Implementation details** We apply the stack-hourglass image encoder [40] to extract image feature for shape prediction. Following the design of Peng *et al.* [49], our 3D

Table 1. Quantitative comparison on head/face and full body reconstructions. Results are measured in cm (the lower the better).

	Head/Face region				Body-only region					
	THuman2.0			BUFF			THuman2.0		BUFF	
Method	Face $L2$ distance \downarrow	Head P2S↓	Head Chamfer↓	Face $L2$ distance \downarrow	Head P2S↓	Head Chamfer↓	P2S↓	Chamfer↓	P2S↓	Chamfer↓
PIFu [55]	0.427	0.761	0.756	0.462	0.863	0.897	1.747	1.768	1.883	1.971
PIFuHD [56]	0.650	0.855	0.907	0.711	0.975	1.048	1.459	1.526	1.690	1.774
PaMIR [72]	0.403	0.693	0.714	0.447	0.805	0.819	1.607	1.617	1.751	1.804
Ours	0.141	0.291	0.308	0.190	0.389	0.412	1.685	1.706	1.811	1.893

point feature encoders are composed of a PointNet++ and a 3D-UNet, and they produce 3D feature volume of size $64 \times 64 \times 64 \times 128$. We employ MTCNN [68] to detect and crop the face region from the input image, and adopt the model proposed by Deng et al. [19] with a ResNet50 backbone for 3DMM parameter prediction. We implement the ResNet module from CycleGAN generator [75] as the image feature encoder for texture prediction. We first train the shape prediction network for 9 epochs with a learning rate of 0.0001, which is frozen afterwards. We then train the coarse and fine branches of the texture prediction network sequentially for 6 epochs each with a learning rate of 0.001. Note that we freeze the coarse branch while training the fine branch. The batch size is set to 3 to train both branches. We train our networks with the RMSprop [54] optimizer. During training, we sample 5,700 points in the 3D space as the query points for each input image, where 5,000 points are sampled in the full body region and 700 points are sampled uniformly in the face region. To sample the 5,000 query points in the body region, we follow Saito et al. [55] to uniformly sample 15/16 of the points on the mesh surface followed by a Gaussian perturbation along the surface normal direction, and uniformly sample the remaining 1/16 of the points within the bounding box of the mesh. This strategy is helpful to eliminate isolated outliers in the reconstruction. We implement our method using Py-Torch [45] and carry out our experiments on three NVIDIA 2080Ti GPUs. Our code will be made publicly available.

Datasets Many recent methods use RenderPeople² and AXYZ datasets³ to train their models. However, these two datasets are commercial data and not publicly available. Instead, we use the public THUman2.0 dataset [66] as our main testbed, which contains high-quality human scans with different clothes and poses, captured by a dense DSLR rig. 3D mesh and the corresponding texture map are provided for each subject. We randomly split the data into 465 subjects for training and 61 subjects for testing. For each subject, we follow Saito *et al.* [55] to render 360° images by rotating the camera around the mesh and varying the illumination. As our main focus is to improve face details in the reconstruction, we omit images in which no human face can be detected. In addition, we use BUFF dataset [67],

which contains 5 subjects, as an additional testing dataset to evaluate our method. Besides, we evaluate JIFF on 2 free models from RenderPeople.

5.1. Comparison with state-of-the-arts

We compare our method with recent state-of-the-art methods, including PIFu [55], PIFuHD [56], PaMIR [72], ARCH [27], and ARCH++ [26]. For a fair comparison, we retrain PIFu, PIFuHD, and PaMIR on the THUman2.0, as they are originally trained on either non-public commercial data or a different version of THUman data. As the codes for ARCH and ARCH++ are not publicly available, their authors help to provide the evaluation results on our data upon our request.

Ouantitative comparison We quantitatively evaluate on the test split of THUman2.0 dataset and the BUFF dataset [67]. As our main focus is to recover faces with fine details, we first compare our method with others on the head region. The results are shown in Table 1. We measure both Point-to-Surface distance (P2S) and Chamfer mean distance in the head region and L2 face mean distance [53] in the face region by back-projecting 2D image points to 3D face surface. It can be observed that our method significantly outperforms all the others on both datasets, confirming that our method is capable of recovering fine face details. We locate the head region by applying an off-theshelf human parsing method [70]. It is interesting to note that PIFuHD performs the worst for the head/face region among the methods under comparison. We further show body-only reconstruction results in Table 1 and report the P2S and Chamfer distances. We can observe that our JIFF slightly improves the body-part quality from PIFu, although there is no 3DMM-like extra information adopted for training the body. We think the improvement originates from the fact that JIFF is jointly trained on face and body. The shared network backbone is updated by gradients from both head and body branches and the improved head branch also affect the body branch in a positive way, resulting in a stronger backbone for both head and body reconstruction.

Qualitative comparison We qualitatively compare our method with the state-of-the-arts in Fig. 4 for both face shape and texture (the corresponding full body reconstructions can be found in the supplementary material). Our method can faithfully recover fine face details in terms of

²https://renderpeople.com

https://secure.axyz-design.com




Figure 4. Qualitative comparison with other state-of-the-arts. Here we focus on comparing the face geometry and texture. Please refer to the supplementary material for full body reconstruction results.

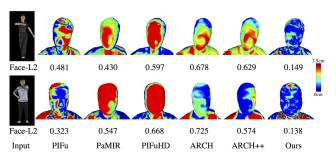


Figure 5. Error map of the face region based on P2S distance. Our proposed method achieves much better results compared with other state-of-the-arts.

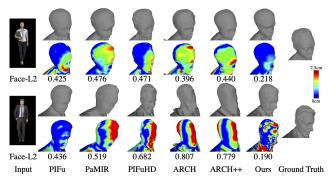


Figure 6. Reconstruction results for two RenderPeople subjects. JIFF is able to reconstruct the face details that others struggle.

both shape and texture. We successfully reconstruct the geometry of the nose, mouth, and eyes. The overall shape of our reconstruction is also closest to the ground truth. Other

Table 2. Effectiveness of our 2D-3D feature fusion. (\oplus denotes the concatenation operator.)

	Face $L2$ distance \downarrow	Head P2S \downarrow	Head Chamfer \downarrow
(a) 2D only	0.427	0.761	0.756
(b) 3D only	0.279	0.485	0.492
(c) 2D ⊕ 3D	0.171	0.310	0.332
$\text{(d) MLP(2D)} \oplus \text{MLP(3D)}$	0.141	0.291	0.308

methods struggle in these aspects. We show the error map in Fig. 5 which demonstrates that our method outperforms others for the majority part of the face region. We also evaluate our method on two free models from RenderPeople in Fig. 6. Again, our method is capable of recovering fine face details, which is consistent with the ground truth.

5.2. Ablation study

2D-3D feature fusion We validate the effectiveness of the fusion of pixel-aligned 2D feature with space-aligned 3D feature in our framework by comparing the following variants: (a) using pixel-aligned 2D feature alone; (b) using space-aligned 3D feature alone; (c) simply concatenating the 2D and 3D features; and (d) applying transformation by additional MLPs before concatenation (*i.e.* implementation of JIFF). The intuition of applying the additional MLPs before concatenation is to learn a proper embedding space for the two different types of features to fuse better. The results are reported in Table 2. It can be observed that JIFF significantly outperforms the other variants.

Dual 3D feature encoders In our framework, we introduce two separate 3D feature encoders focusing on improving the shape and texture details respectively. They share




Figure 7. Reconstruction results for different 3D feature encoder designs. From left to right: (a) Single encoder with plain 3DMM. (b) Single encoder with textured 3DMM. (c) Dual encoders with plain 3DMM and textured 3DMM.




Figure 8. Ablation study on different architectures for texture prediction. From left to right: (a) coarse resolution only (original PIFu); (b) fine resolution only; (c) fine resolution w/ 3D face prior; (d) coarse-to-fine w/ 3D face prior (ours).

the same architecture but take different 3DMM meshes as input, namely the plain 3DMM mesh and the textured 3DMM mesh. To validate the effectiveness of our design, we compare the following variants: (a) a single 3D feature encoder taking the plain 3DMM mesh as input; (b) a single 3D feature encoder taking the textured 3DMM mesh as input; and (c) dual 3D feature encoders taking the plain and textured 3DMM meshes as input respectively (i.e. the implementation of JIFF). We report SSIM [62], LPIPS [69], and L1 error in Table 3. SSIM and LPIPS are measured by reprojecting the reconstructed 3D model onto the image and compare the performance of the face region. We employ the same method as in [70] again to parsing the 3D reconstruction and obtain the head region followed by calculating the normalized L1 vertex color error. Figure 7 shows some qualitative results for the three variants. It can be observed that our dual encoder design achieves the best performance for both shape and texture reconstructions. The first two

Table 3. Effectiveness of dual 3D feature encoders.

	Face SSIM ↑	Face LPIPS \downarrow	Head $L1$ error \downarrow
(a) single encoder + plain 3DMM	0.7563	0.1143	0.1137
(b) single encoder + textured 3DMM	0.7589	0.1122	0.1090
(c) dual encoders + plain/textured 3DMM	0.7649	0.1107	0.1051

Table 4. Effectiveness of our coarse-to-fine architecture for texture prediction.

	Face SSIM ↑	Face LPIPS \downarrow	Head $L1$ error \downarrow
(a) Coarse	0.7126	0.1281	0.1346
(b) Fine	0.7264	0.1254	0.1285
(c) Fine w/ 3D	0.7580	0.1126	0.1097
(d) Coarse-to-Fine w/ 3D	0.7649	0.1107	0.1051

variants would result in blurry face texture or poor backside texture. Moreover, our dual encoder successfully help improve the texture of the backside of the head.

Coarse-to-fine texture prediction In Table 4 and Fig. 8, we compare our coarse-to-fine architecture for texture prediction in our framework with the following variants: (a) coarse resolution only; (b) fine resolution only; (c) fine resolution jointly with 3D face prior; and (d) coarse-to-fine setting jointly with 3D face prior. From both qualitative and quantitative results, fine resolution and 3D face prior could indeed help gain high-resolution texture, and face texture details respectively. Also, it can be observed that our coarse-to-fine architecture can notably improve the texture prediction over its single resolution counterparts.

6. Conclusion

We have presented JIFF, a novel Jointly-aligned Implicit Face Function for high quality single view 3D human reconstruction, by incorporating the 3D face prior, in the form of 3DMM, into the implicit representation. We further introduced a coarse-to-fine architecture for high quality face texture reconstruction. By simply appending two MLPs, one for shape and the other for texture, to JIFF, we successfully extended it to produce full body human reconstruction. We thoroughly evaluated JIFF on public benchmarks, establishing the new state-of-the-art for face details reconstruction. As JIFF is simple and effective, we believe it can be easily coupled with other human reconstruction approaches to improve their reconstruction quality for faces.

Though JIFF achieves better performance than existing methods, subtle face details like eyelids still cannot be accurately reconstructed. One future research direction therefore is improving the quality for subtle details, as well as extending the idea to other body parts, *e.g.*, hands and feet.

Acknowledgements This work was partially supported by Hong Kong RGC GRF grant (project# 17203119), the National Key R&D Program of China (No.2018YFB1800800), and the Basic Research Project No. HZQB-KCZYZ-2021067 of Hetao Shenzhen-HK S&T Cooperation Zone. We thank Yuanlu Xu for ARCH and ARCH++ results.

References

- [1] Thiemo Alldieck, Marcus Magnor, Bharat Lal Bhatnagar, Christian Theobalt, and Gerard Pons-Moll. Learning to reconstruct people in clothing from a single rgb camera. In *IEEE Conference on Computer Vision and Pattern Recognition*, pages 1175–1186, 2019. 2
- [2] Thiemo Alldieck, Marcus Magnor, Weipeng Xu, Christian Theobalt, and Gerard Pons-Moll. Video based reconstruction of 3d people models. In *IEEE Conference on Computer Vision and Pattern Recognition*, 2018. 2
- [3] Thiemo Alldieck, Gerard Pons-Moll, Christian Theobalt, and Marcus Magnor. Tex2shape: Detailed full human body geometry from a single image. In *IEEE International Conference on Computer Vision*, 2019. 1
- [4] Dragomir Anguelov, Praveen Srinivasan, Daphne Koller, Sebastian Thrun, Jim Rodgers, and James Davis. Scape: shape completion and animation of people. ACM SIGGRAPH, 2005.
- [5] K Somani Arun, Thomas S Huang, and Steven D Blostein. Least-squares fitting of two 3-d point sets. *IEEE Transactions on pattern analysis and machine intelligence*, pages 698–700, 1987. 4
- [6] Alexandru O. Balan, Leonid Sigal, Michael J. Black, James E. Davis, and Horst W. Haussecker. Detailed human shape and pose from images. In *IEEE Conference on Com*puter Vision and Pattern Recognition, pages 1–8, 2007.
- [7] Bharat Lal Bhatnagar, Garvita Tiwari, Christian Theobalt, and Gerard Pons-Moll. Multi-garment net: Learning to dress 3d people from images. In *IEEE International Conference on Computer Vision*. IEEE, Oct 2019.
- [8] Volker Blanz and Thomas Vetter. A morphable model for the synthesis of 3d faces. In 26th annual conference on Computer graphics and interactive techniques, pages 187–194, 1999. 2, 3
- [9] Federica Bogo, Angjoo Kanazawa, Christoph Lassner, Peter Gehler, Javier Romero, and Michael J. Black. Keep it SMPL: Automatic estimation of 3D human pose and shapefrom a single image. In *European Conference on Computer Vision*, Lecture Notes in Computer Science. Springer International Publishing, Oct. 2016. 2
- [10] Chen Cao, Yanlin Weng, Shun Zhou, Yiying Tong, and Kun Zhou. Facewarehouse: A 3d facial expression database for visual computing. *IEEE Transactions on Visualization and Computer Graphics*, 20(3):413–425, 2013. 3
- [11] Zhiqin Chen and Hao Zhang. Learning implicit fields for generative shape modeling. *IEEE Conference on Computer Vision and Pattern Recognition*, 2019. 1, 2
- [12] Julian Chibane, Thiemo Alldieck, and Gerard Pons-Moll. Implicit functions in feature space for 3d shape reconstruction and completion. In *IEEE Conference on Computer Vision and Pattern Recognition*. IEEE, jun 2020. 1, 2
- [13] Julian Chibane and Gerard Pons-Moll. Implicit feature networks for texture completion from partial 3d data. In European Conference on Computer Vision, pages 717–725. Springer, 2020. 2
- [14] Özgün Çiçek, Ahmed Abdulkadir, Soeren S Lienkamp, Thomas Brox, and Olaf Ronneberger. 3d u-net: learning dense volumetric segmentation from sparse annotation. In

- International conference on medical image computing and computer-assisted intervention, pages 424–432. Springer, 2016. 4
- [15] Alvaro Collet, Ming Chuang, Pat Sweeney, Don Gillett, Dennis Evseev, David Calabrese, Hugues Hoppe, Adam G. Kirk, and Steve Sullivan. High-quality streamable free-viewpoint video. ACM Transactions on Graphics, 34:1 13, 2015.
- [16] Hang Dai, Nick Pears, William Smith, and Christian Duncan. A 3d morphable model of craniofacial shape and texture variation. In *IEEE International Conference on Computer Vision*, pages 3104–3112, 2017.
- [17] Hang Dai, Nick E. Pears, William Smith, and Christian Duncan. Statistical modeling of craniofacial shape and texture. *International Journal of Computer Vision*, 128:547– 571, 2019. 2
- [18] Boyang Deng, John P Lewis, Timothy Jeruzalski, Gerard Pons-Moll, Geoffrey Hinton, Mohammad Norouzi, and Andrea Tagliasacchi. Nasa neural articulated shape approximation. In *European Conference on Computer Vision*, pages 612–628. Springer, 2020. 1
- [19] Yu Deng, Jiaolong Yang, Sicheng Xu, Dong Chen, Yunde Jia, and Xin Tong. Accurate 3d face reconstruction with weakly-supervised learning: From single image to image set. In *IEEE Conference on Computer Vision and Pattern Recog*nition, 2019. 2, 3, 4, 6
- [20] Bernhard Egger, William AP Smith, Ayush Tewari, Stefanie Wuhrer, Michael Zollhoefer, Thabo Beeler, Florian Bernard, Timo Bolkart, Adam Kortylewski, Sami Romdhani, et al. 3d morphable face models—past, present, and future. ACM Transactions on Graphics, 39(5):1–38, 2020. 2
- [21] Yao Feng, Haiwen Feng, Michael J. Black, and Timo Bolkart. Learning an animatable detailed 3D face model from in-the-wild images. 2021. 2, 3
- [22] Andrew Gilbert, Marco Volino, John Collomosse, and Adrian Hilton. Volumetric performance capture from minimal camera viewpoints. In *European Conference on Com*puter Vision, pages 566–581, 2018. 2
- [23] Peng Guan, Alexander Weiss, Alexandru O Balan, and Michael J Black. Estimating human shape and pose from a single image. In *IEEE International Conference on Com*puter Vision, pages 1381–1388. IEEE, 2009. 2
- [24] Jianzhu Guo, Xiangyu Zhu, Yang Yang, Fan Yang, Zhen Lei, and Stan Z Li. Towards fast, accurate and stable 3d dense face alignment. In European Conference on Computer Vision, 2020. 2
- [25] Tong He, John Collomosse, Hailin Jin, and Stefano Soatto. Geo-pifu: Geometry and pixel aligned implicit functions for single-view human reconstruction. In *Conference on Neural Information Processing Systems*, 2020. 2, 3, 5
- [26] Tong He, Yuanlu Xu, Shunsuke Saito, Stefano Soatto, and Tony Tung. Arch++: Animation-ready clothed human reconstruction revisited. In *IEEE International Conference on Computer Vision*, pages 11046–11056, 2021. 1, 2, 3, 6
- [27] Zeng Huang, Yuanlu Xu, Christoph Lassner, Hao Li, and Tony Tung. Arch: Animatable reconstruction of clothed humans. In *IEEE Conference on Computer Vision and Pattern Recognition*, June 2020. 2, 3, 6
- [28] Aaron S Jackson, Chris Manafas, and Georgios Tzimiropoulos. 3d human body reconstruction from a single image via

- volumetric regression. In European Conference on Computer Vision Workshops, pages 0–0, 2018. 2
- [29] Boyi Jiang, Juyong Zhang, Yang Hong, Jinhao Luo, Ligang Liu, and Hujun Bao. Benet: Learning body and cloth shape from a single image. In *European Conference on Computer Vision*, pages 18–35. Springer, 2020. 1
- [30] Sai Sagar Jinka, Rohan Chacko, Avinash Sharma, and PJ Narayanan. Peeledhuman: Robust shape representation for textured 3d human body reconstruction. In *International Conference on 3D Vision*, pages 879–888. IEEE, 2020. 2
- [31] Sai Sagar Jinka, Rohan Chacko, Astitva Srivastava, Avinash Sharma, and PJ Narayanan. Sharp: Shape-aware reconstruction of people in loose clothing. arXiv preprint arXiv:2106.04778, 2021. 2
- [32] Hanbyul Joo, Tomas Simon, and Yaser Sheikh. Total capture: A 3d deformation model for tracking faces, hands, and bodies. In *IEEE conference on computer vision and pattern recognition*, pages 8320–8329, 2018. 2
- [33] Angjoo Kanazawa, Michael J Black, David W Jacobs, and Jitendra Malik. End-to-end recovery of human shape and pose. In *IEEE Conference on Computer Vision and Pattern Recognition*, pages 7122–7131, 2018.
- [34] Ruilong Li, Yuliang Xiu, Shunsuke Saito, Zeng Huang, Kyle Olszewski, and Hao Li. Monocular real-time volumetric performance capture. In *European Conference on Computer Vi*sion, pages 49–67. Springer, 2020. 1, 2
- [35] Tianye Li, Timo Bolkart, Michael. J. Black, Hao Li, and Javier Romero. Learning a model of facial shape and expression from 4D scans. *ACM Transactions on Graphics*, (*Proc. SIGGRAPH Asia*), 36(6), 2017. 2
- [36] Jiangke Lin, Yi Yuan, Tianjia Shao, and Kun Zhou. Towards high-fidelity 3d face reconstruction from in-the-wild images using graph convolutional networks. In *IEEE Conference on Computer Vision and Pattern Recognition*, 2020. 2
- [37] Matthew Loper, Naureen Mahmood, Javier Romero, Gerard Pons-Moll, and Michael J. Black. SMPL: A skinned multi-person linear model. ACM Trans. Graphics (Proc. SIGGRAPH Asia), 34(6):248:1–248:16. Oct. 2015.
- [38] Lars Mescheder, Michael Oechsle, Michael Niemeyer, Sebastian Nowozin, and Andreas Geiger. Occupancy networks: Learning 3d reconstruction in function space. In *IEEE Con*ference on Computer Vision and Pattern Recognition, pages 4460–4470, 2019. 3
- [39] Ryota Natsume, Shunsuke Saito, Zeng Huang, Weikai Chen, Chongyang Ma, Hao Li, and Shigeo Morishima. Siclope: Silhouette-based clothed people. In *IEEE Conference* on Computer Vision and Pattern Recognition, pages 4480– 4490, 2019. 2
- [40] Alejandro Newell, Kaiyu Yang, and Jia Deng. Stacked hourglass networks for human pose estimation. In *European conference on computer vision*, pages 483–499. Springer, 2016. 3, 5
- [41] Mohamed Omran, Christoph Lassner, Gerard Pons-Moll, Peter Gehler, and Bernt Schiele. Neural body fitting: Unifying deep learning and model based human pose and shape estimation. In *International Conference on 3D Vision*, pages 484–494. IEEE, 2018. 2
- [42] Sergio Orts-Escolano, Christoph Rhemann, Sean Fanello, Wayne Chang, Adarsh Kowdle, Yury Degtyarev, David Kim,

- Philip L Davidson, Sameh Khamis, Mingsong Dou, et al. Holoportation: Virtual 3d teleportation in real-time. In 29th annual symposium on user interface software and technology, pages 741–754, 2016. 1
- [43] Ahmed AA Osman, Timo Bolkart, and Michael J Black. Star: Sparse trained articulated human body regressor. In European Conference on Computer Vision, pages 598–613. Springer, 2020. 2
- [44] Jeong Joon Park, Peter Florence, Julian Straub, Richard Newcombe, and Steven Lovegrove. Deepsdf: Learning continuous signed distance functions for shape representation. In *IEEE Conference on Computer Vision and Pattern Recog*nition, pages 165–174, 2019. 2
- [45] Adam Paszke, Sam Gross, Soumith Chintala, and Gregory Chanan. PyTorch: Tensors and dynamic neural networks in Python with strong GPU acceleration, 2017. 6
- [46] Georgios Pavlakos, Vasileios Choutas, Nima Ghorbani, Timo Bolkart, Ahmed AA Osman, Dimitrios Tzionas, and Michael J Black. Expressive body capture: 3d hands, face, and body from a single image. In *IEEE Conference on Com*puter Vision and Pattern Recognition, pages 10975–10985, 2019. 2
- [47] Georgios Pavlakos, Luyang Zhu, Xiaowei Zhou, and Kostas Daniilidis. Learning to estimate 3d human pose and shape from a single color image. In *IEEE Conference on Computer Vision and Pattern Recognition*, pages 459–468, 2018. 2
- [48] Pascal Paysan, Reinhard Knothe, Brian Amberg, Sami Romdhani, and Thomas Vetter. A 3d face model for pose and illumination invariant face recognition. In *IEEE international conference on advanced video and signal based surveillance*, pages 296–301. Ieee, 2009. 3
- [49] Songyou Peng, Michael Niemeyer, Lars Mescheder, Marc Pollefeys, and Andreas Geiger. Convolutional occupancy networks. In *European Conference on Computer Vision*, pages 523–540, 2020. 1, 2, 4, 5
- [50] Stylianos Ploumpis, Evangelos Ververas, Eimear O'Sullivan, Stylianos Moschoglou, Haoyang Wang, Nick Pears, William Smith, Baris Gecer, and Stefanos P Zafeiriou. Towards a complete 3d morphable model of the human head. *IEEE Transactions on Pattern Analysis and Machine Intelligence*, 2020. 2
- [51] Stylianos Ploumpis, Haoyang Wang, Nick Pears, William AP Smith, and Stefanos Zafeiriou. Combining 3d morphable models: A large scale face-and-head model. In *IEEE Conference on Computer Vision and Pattern Recognition*, pages 10934–10943, 2019.
- [52] Charles R Qi, Li Yi, Hao Su, and Leonidas J Guibas. Pointnet++: Deep hierarchical feature learning on point sets in a metric space. *arXiv preprint arXiv:1706.02413*, 2017. 4
- [53] Eduard Ramon, Gil Triginer, Janna Escur, Albert Pumarola, Jaime Garcia, Xavier Giro-i Nieto, and Francesc Moreno-Noguer. H3d-net: Few-shot high-fidelity 3d head reconstruction. In *IEEE International Conference on Computer Vision*, pages 5620–5629, 2021. 3, 5, 6
- [54] Sebastian Ruder. An overview of gradient descent optimization algorithms. arXiv preprint arXiv:1609.04747, 2016. 6
- [55] Shunsuke Saito, Zeng Huang, Ryota Natsume, Shigeo Morishima, Angjoo Kanazawa, and Hao Li. Pifu: Pixel-aligned implicit function for high-resolution clothed human digitiza-

- tion. In *IEEE International Conference on Computer Vision*, October 2019. 1, 2, 3, 5, 6
- [56] Shunsuke Saito, Tomas Simon, Jason Saragih, and Hanbyul Joo. Pifuhd: Multi-level pixel-aligned implicit function for high-resolution 3d human digitization. In *IEEE Conference* on Computer Vision and Pattern Recognition, pages 84–93, 2020. 1, 2, 6
- [57] Evangelos Sariyanidi, Casey J Zampella, Robert T Schultz, and Birkan Tunc. Inequality-constrained and robust 3d face model fitting. In *European Conference on Computer Vision*, 2020. 2
- [58] Stan Sclaroff and Alex Pentland. Generalized implicit functions for computer graphics. ACM Siggraph Computer Graphics, 25(4):247–250, 1991. 3
- [59] Matthew Trumble, Andrew Gilbert, Adrian Hilton, and John Collomosse. Deep autoencoder for combined human pose estimation and body model upscaling. In *European Confer*ence on Computer Vision, September 2018. 2
- [60] Gul Varol, Duygu Ceylan, Bryan Russell, Jimei Yang, Ersin Yumer, Ivan Laptev, and Cordelia Schmid. Bodynet: Volumetric inference of 3d human body shapes. In *European Conference on Computer Vision*, pages 20–36, 2018.
- [61] Tiancai Wang, Tong Yang, Martin Danelljan, Fahad Shahbaz Khan, Xiangyu Zhang, and Jian Sun. Learning human-object interaction detection using interaction points. In *IEEE Conference on Computer Vision and Pattern Recognition*, 2020.
- [62] Zhou Wang, Alan C Bovik, Hamid R Sheikh, and Eero P Simoncelli. Image quality assessment: from error visibility to structural similarity. *IEEE Transactions on Image Processing*, 13(4):600–612, 2004. 8
- [63] Donglai Xiang, Hanbyul Joo, and Yaser Sheikh. Monocular total capture: Posing face, body, and hands in the wild. In IEEE Conference on Computer Vision and Pattern Recognition, pages 10965–10974, 2019. 2
- [64] Yuanlu Xu, Song-Chun Zhu, and Tony Tung. Denserac: Joint 3d pose and shape estimation by dense render-and-compare. In *IEEE International Conference on Computer Vision*, pages 7760–7770, 2019. 2
- [65] Tarun Yenamandra, Ayush Tewari, Florian Bernard, Hans-Peter Seidel, Mohamed Elgharib, Daniel Cremers, and Christian Theobalt. i3dmm: Deep implicit 3d morphable model of human heads. In *IEEE Conference on Computer Vision and Pattern Recognition*, pages 12803–12813, 2021.
- [66] Tao Yu, Zerong Zheng, Kaiwen Guo, Pengpeng Liu, Qionghai Dai, and Yebin Liu. Function4d: Real-time human volumetric capture from very sparse consumer rgbd sensors. In *IEEE Conference on Computer Vision and Pattern Recognition*, June 2021. 6
- [67] Chao Zhang, Sergi Pujades, Michael J. Black, and Gerard Pons-Moll. Detailed, accurate, human shape estimation from clothed 3d scan sequences. In *IEEE Conference on Com*puter Vision and Pattern Recognition, July 2017. 6
- [68] Kaipeng Zhang, Zhanpeng Zhang, Zhifeng Li, and Yu Qiao. Joint face detection and alignment using multitask cascaded convolutional networks. *IEEE Signal Processing Letters*, 23(10):1499–1503, 2016. 4, 6
- [69] Richard Zhang, Phillip Isola, Alexei A Efros, Eli Shecht-

- man, and Oliver Wang. The unreasonable effectiveness of deep features as a perceptual metric. In *IEEE Conference on Computer Vision and Pattern Recognition*, 2018. 8
- [70] Fang Zhao, Shengcai Liao, Kaihao Zhang, and Ling Shao. Human parsing based texture transfer from single image to 3d human via cross-view consistency. In Advances in Neural Information Processing Systems, 2020. 6, 8
- [71] Yang Zheng, Ruizhi Shao, Yuxiang Zhang, Tao Yu, Zerong Zheng, Qionghai Dai, and Yebin Liu. Deepmulticap: Performance capture of multiple characters using sparse multiview cameras. *arXiv preprint arXiv:2105.00261*, 2021. 2
- [72] Zerong Zheng, Tao Yu, Yebin Liu, and Qionghai Dai. Pamir: Parametric model-conditioned implicit representation for image-based human reconstruction. *IEEE Transactions on Pattern Analysis and Machine Intelligence*, 2021. 2, 3, 5, 6
- [73] Zerong Zheng, Tao Yu, Yixuan Wei, Qionghai Dai, and Yebin Liu. Deephuman: 3d human reconstruction from a single image. In *IEEE International Conference on Com*puter Vision, October 2019. 2
- [74] Hao Zhu, Xinxin Zuo, Sen Wang, Xun Cao, and Ruigang Yang. Detailed human shape estimation from a single image by hierarchical mesh deformation. In *IEEE Conference* on Computer Vision and Pattern Recognition, pages 4491– 4500, 2019.
- [75] Jun-Yan Zhu, Taesung Park, Phillip Isola, and Alexei A Efros. Unpaired image-to-image translation using cycleconsistent adversarial networks. In *IEEE International Con*ference on Computer Vision, pages 2223–2232, 2017. 6
- [76] Xiangyu Zhu, Xiaoming Liu, Zhen Lei, and Stan Z Li. Face alignment in full pose range: A 3d total solution. *IEEE trans*actions on pattern analysis and machine intelligence, 2017.